Industrial Bus TD5(3)21S485H-A Series

MORNSUN®

Single high-speed RS485 isolated transceiver module (automatic switching), SMD package



FEATURES

- Small size, SMD package
- Integrated highly efficient isolated DC-DC converter
 - Automatic send and receive data function
- High baud rate of up to 500kbps
- Two-port isolation test voltage (3kVDC)
- Operating ambient temperature range: -40 $^{\circ}$ C to +85 $^{\circ}$ C
- The bus supports maximum 128 nodes
- Set isolation and ESD bus protection in one

The main function of the TD321S485H-A / TD521S485H-A series is to convert a logic level signal into isolated RS485 differential level signals. The special integrated IC technology of the RS485 transceiver achieves isolation between the power supply and the signal lines isolation, does RS485 communication and protects the bus all in one and the same module. The product's isolated power supply withstands a test voltage of up to 3000VDC. In addition, the product features an automatic switching function, that no longer requires the need to pass through the node to send and receive control signals, which to a certain extent, reduces the design complexity. The Products are using pick and place SMD technology, thus enabling the use of fully automated processing. Also, they can easily be embedded in the user's end equipment, to achieve fully functional RS485 network connections.

Selection	n Guide							
Certification	Part No.	Mark	Power input (VDC)	Baud rate (kbps)	Static Current (mA)	Max. Operating Current (mA)	lsolated power output (typ.)(VDC)	Number of Nodes
EN	TD321S485H-A	321SRHA	3.15-3.45	500	37	90	5	128
EIN	TD521S485H-A	521SRHA	4.75-5.25	500	40	90	5	128

Absolute Limits					
Item	Operating Conditions	Min.	Typ.	Max.	Unit
Input Surge Voltage (1sec.max.)	3.3V series	-0.7		5	VDC
	5V series	-0.7		7	
Pin Soldering Temperature	Soldering time 10s max.			300	°C
Reflow Soldering Temperature				tion ≤60s max IPC/JEDEC J-S	

3.3V Input S	pecificatio	ns				
Item		Symbol	Min.	Тур.	Max.	Unit
Power Supply Input Voltage		VCC	3.15	3.3	3.45	
TVD Legie Leviel	High-level	Vih	0.7Vcc	3.3	3.6	
TXD Logic Level	Low-level	VIL	0		0.8	VDC
RXD Logic Level	High-level	Voh	Vcc-0.4	3.1		
	Low-level	Vol	0	0.2	0.4	-
TXD Drive Current		lr .	2		-	
RXD Output Current		lr			10	mA
Serial Interface		Compatible with + 3.3 V UART interface only	,			

ltem		Symbol	Min.	Typ.	Max.	Unit
Power Supply Input Voltage		VCC	4.75	5	5.25	
TXD Logic Level	High-level	ViH	0.7Vcc	5	5.5	
	Low-level	Vil	0		0.8	VDC
	High-level	Voh	Vcc-0.4	4.8		
RXD Logic Level	Low-level	Vol	0	0.2	0.4	
TXD Drive Current	•	Г	2			
RXD Output Current		IR			10	mA
Serial Interface		Compatible with + 5 V UART interface only				

MORNSUN®

MORNSUN Guangzhou Science & Technology Co., Ltd.

MORNSUN Guangzhou Science & Technology Co., Ltd. reserves the copyright and right of final interpretation

^{2022.07.20-}B/0 Page 1 of 6

Industrial Bus

TD5(3)21S485H-A Series

MORNSUN[®]

Transmission Specifications						
ltem		Symbol	Min.	Тур.	Max.	Unit
Data Dolay	TXD Transmitter Delay	tτ			250	-
Data Delay	RXD Receiver Delay	t _R			110	ns

Output Specifications					
Item	Symbol	Min.	Typ.	Max.	Unit
Difference Level	Vdiff(d), No load	1.5			VDC
Difference Input Impedance	-7V≪Vсм≪+12V	96			kΩ
Built-in pull-down resistor			47		K 🖸
Isolation power output voltage*	Nominal input voltage	4.9	5	5.3	VDC
Bus Interface Protection			ESD pro	otection	
Note: *Isolated output power pins are for purpose.	or external pull-up, pull-down resistors only (rec	commended maximum cur	rent <25mA) and	d are not meant	for any othe

Truth Table Specifications				
Transceiver Control	Input	Output		
	TXD	A	В	RXD
Send status	1	1	0	1
	0	0	1	1
	VA-VB	RXD		
	≥ -20 mV	1		
Receive status [®]	≤-220mV	0		
	-220mV <va-vb<-20mv< td=""><td colspan="2">Undefined state</td><td>Ð</td></va-vb<-20mv<>	Undefined state		Ð

Note: The receive threshold varies slightly with Vcc.

əm	Operating Conditions	Value
olation Test	Electric Strength Test for 1 minute, leakage current <1mA	3000VDC
sulation Resistance	At 500VDC	1000M Ω (input-output)
perating Temperature		-40℃ to +85 ℃
ansportation and Storage Imperature		-50℃ to +105 ℃
perating Humidity	Non-condensing	10% - 90%
əty Standard		EN62368-1(Report)
ety Class		CLASS III
sture Sensitivity Level (MSL)	IPC/JEDEC J-STD-020D.1	Level 1

Mechanical Specifications			
Dimensions	SMD10		
Weight	1.9g (Typ.)		
Cooling Method	Free air convection		

MORNSUN[®]

MORNSUN Guangzhou Science & Technology Co., Ltd.



Electromag	netic Comp	atibility (EMC)	
Emissions	CE	CISPR32/EN55032 CLASS A (see Fig. 3)	
ESD	IEC/EN 61000-4-2 Contact ±4kV (A, B port)	Perf. Criteria B	
	ESD	IEC/EN 61000-4-2 Contact ±8kV (see Fig.2, A, B port)	Perf. Criteria B
	EFT	IEC/EN 61000-4-4 ±2kV (see Fig.2, A, B port)	Perf. Criteria B
Immunity	Surge	IEC/EN 61000-4-5 ±2kV (line to ground) (without external components, A, B port)	Perf. Criteria B
	0	IEC/EN 61000-4-5 ±4kV (line to ground) (see Fig.2, A, B port)	Perf. Criteria B
	CS	IEC/EN 61000-4-6 3Vr.m.s	Perf. Criteria A

Application Precautions

- 1. Carefully read and follow the instructions before use; contact our technical support if you have any question;
- 2. Do not use the product in hazardous areas;
- 3. Use only DC power supply source for this product. AC power supply is prohibited;
- 4. It is strictly forbidden to disassemble the product privately in order to avoid product failure or malfunction;
- 5. Hot-swap is not supported;
- 6. If the external input of TXD is insufficient, the pull-up resistor should be added according to the situation;

7. The various components of the product may have inconsistent screens due to different production batches, it does not affect the product performance.

After-sales service

- 1. Factory inspection and quality control are strictly enforced before shipping any product; please contact your local representative or our technical support if you experience any abnormal operation or possible failure of the module;
- 2. The products have a 3-year warranty period, from the date of shipment. The product will be repaired or exchanged free of charge within the warranty period for any quality problem that occurs under normal use.

Applied circuit

Refer to the RS485 Isolated Industrial Bus Interface Module Application Manual.

Design Reference

1. Typical application circuit

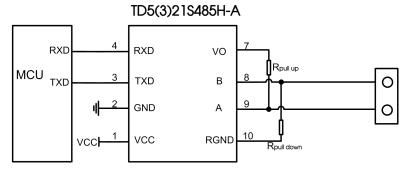


Fig. 1: Typical application

Figure 1 shows a typical connection circuit for the isolated transceiver module TD321S485H-A and TD521S485H-A. The TD521S485H-A module's power supply must be 5V and match the module's TXD and RXD pin interface level of 5V (not supporting any 3.3V system levels). Accordingly, TD321S485H-A module's power supply must be 3.3V and match the module's TXD and RXD pin interface level of 3.3V (not supporting any 5V system levels).

The module has a built-in 47k Ω pull-down resistor, which under normal circumstances meets the demand for the use of internal pull-up and pull-down resistors. Depending on the actual circuit, the use of additional external R pull-up and R pull-down resistor may be chosen.



MORNSUN Guangzhou Science & Technology Co., Ltd.

2. Recommended port protection circuit

TD5(3)21S485H-A

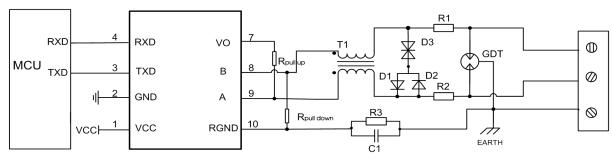
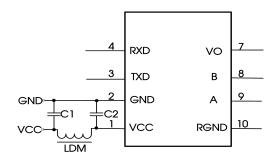


Fig. 2: Port protection circuit for harsh environments

Note: Ground shield of twisted wire pair reliably. Recommended components and values:

Compor	nent	Recommended part, value	Component	Recommended part, value			
R3		1Μ Ω	R1, R2	2.7 Ω /2W			
C1		InF, 2kV	D1, D2	1N4007			
TI		ACM2520-301-2P	D3	SMBJ8.5CA			
GDT		B3D090L					

As the modules internal A / B lines come with its own ESD protection, which generally satisfy most application environments without the need for additional ESD protection devices, as shown in the typical circuit in Figure 1. For harsh and noisy application environments such as motors, high voltage/current switches, lightning and similar however, we recommended that the user protects the module's A / B lines with additional measures and external components such as TVS tube, common mode inductors, Gas discharge tube, shielded twisted pair of wires with the same single network Earth point. Figure 2 shows our recommended circuit diagram for such type of applications with components and values given in the table above. This recommendation is for reference only and may have to be adapted accordingly with appropriate component values in order to match the actual situation and application.



Component	Recommended part, value
C1,C2	1uF/16V
LDM	CD43-12uH

3. Precautions

1) TD521S485H-A is for 5V TTL level only (not compatible with 3.3V TTL level); TD321S485H-A is for 3.3V TTL level only (not compatible with 5V). 2) Pin5, 6 are not drawn. Please leave pin 10 open if unused.

Fig.3

3) We recommend using a shielded twisted pair of wires for the Data transmission line and using same single point earth connection for each of the networks.

4) Reference the truth table characteristics: When the A / B line differential voltage of the series of embedded isolated RS-485 transceiver module is \geq -20mV, the modules receiving level is high and when the A / B line differential voltage is \leq -220mV the modules receiving level is low; the modules receiving level is undefined when the A / B line differential voltage is greater than -220mV but less than -20mV, so the design is to ensure that the module will not be receiving this state. Depending on the actual situation, it is up to the user of the RS-485 network design or application to decide whether to add a termination resistor. Avoiding data communication errors: Regardless if the RS-485 network is static or dynamic, it is essential to avoid that the differential voltage of A / B line ever comes between -220mV and -20mV.

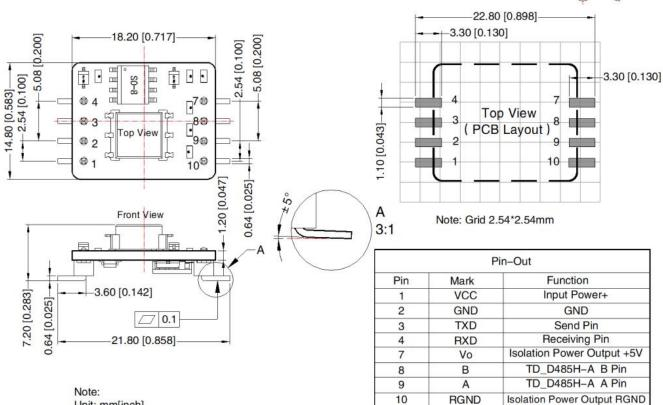
4. For additional information, please refer to our application note on <u>www.mornsun-power.com</u>



Dimensions and Recommended Layout

MORNSUN®

THIRD ANGLE PROJECTION



Unit: mm[inch] Pin diameter tolerances: $\pm 0.10[\pm 0.004]$ General tolerances: $\pm 1.0[\pm 0.039]$

MORNSUN®

 MORNSUN Guangzhou Science & Technology Co., Ltd.

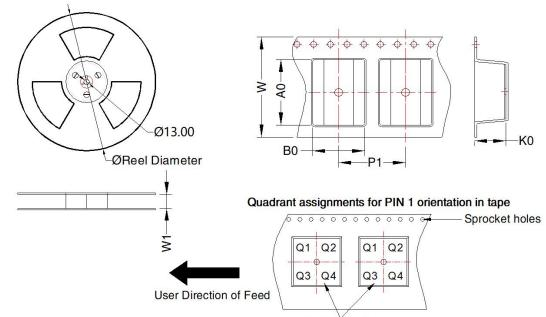
 2022.07.20-B/0
 Page 5 of 6

MORNSUN Guangzhou Science & Technology Co., Ltd. reserves the copyright and right of final interpretation

MORNSUN[®]

Industrial Bus TD5(3)21S485H-A Series

Package diagram:



Pocket Quadrants

Device	Package Type	Pin	SPQ	Reel Diameter (mm)	Reel Width W1 (mm)	A0 (mm)	B0 (mm)	K0 (mm)	P1 (mm)	W (mm)	Pin1 Quadrant
TDx21S485	SMD	9	300	330.0	44.4	22.6	15.6	8.5	24.0	44.0	Q1
TDx21S485H(-E)	SMD	9	300	330.0	44.4	22.6	15.6	8.5	24.0	44.0	Q1
TDx21S485H-A	SMD	8	300	330.0	44.4	22.6	15.6	8.5	24.0	44.0	Q1
TDx21SCAN	SMD	7	300	330.0	44.4	22.6	15.6	8.5	24.0	44.0	Q1
TDx21SCANH	SMD	7	300	330.0	44.4	22.6	15.6	8.5	24.0	44.0	Q1

Notes:

- 1. For additional information on Product Packaging please refer to <u>www.mornsun-power.com.</u> The EPE Packaging bag number: 58240010. The Roll Packaging bag number: 58240012;
- 2. Unless otherwise specified, parameters in this datasheet were measured under the conditions of Ta=25°C, humidity<75%RH with nominal input voltage and rated output load;
- 3. There may be slight colour difference on the surface of the PCB, which is normal and does not affect product use;
- 4. All index testing methods in this datasheet are based on company corporate standards;
- 5. The above are the performance indicators of the product models listed in this datasheet. Some indicators of non-standard models will exceed the above requirements. For details, please contact our technical staff;
- 6. We can provide product customization service, please contact our technicians directly for specific information;
- 7. Products are related to laws and regulations: see "Features" and "EMC";
- 8. Our products shall be classified according to ISO14001 and related environmental laws and regulations, and shall be handled by qualified units.

MORNSUN Guangzhou Science & Technology Co., Ltd.

Address: No. 5, Kehui St. 1, Kehui Development Center, Science Ave., Guangzhou Science City, Huangpu District, Guangzhou, P. R. ChinaTel: 86-20-38601850Fax: 86-20-38601272E-mail: info@mornsun.cnwww.mornsun-power.com

MORNSUN®

MORNSUN Guangzhou Science & Technology Co., Ltd.

2022.07.20-B/0 Page 6 of 6

MORNSUN Guangzhou Science & Technology Co., Ltd. reserves the copyright and right of final interpretation